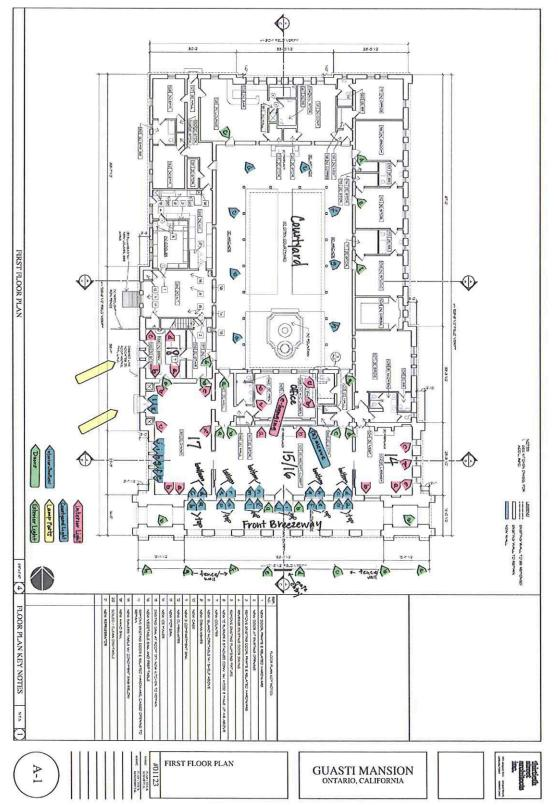
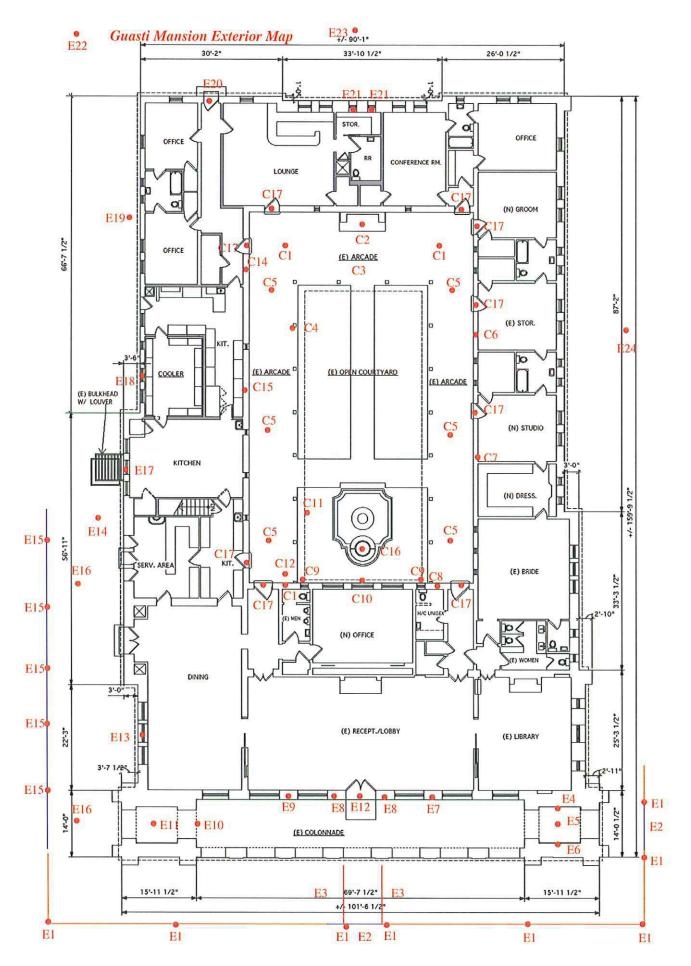
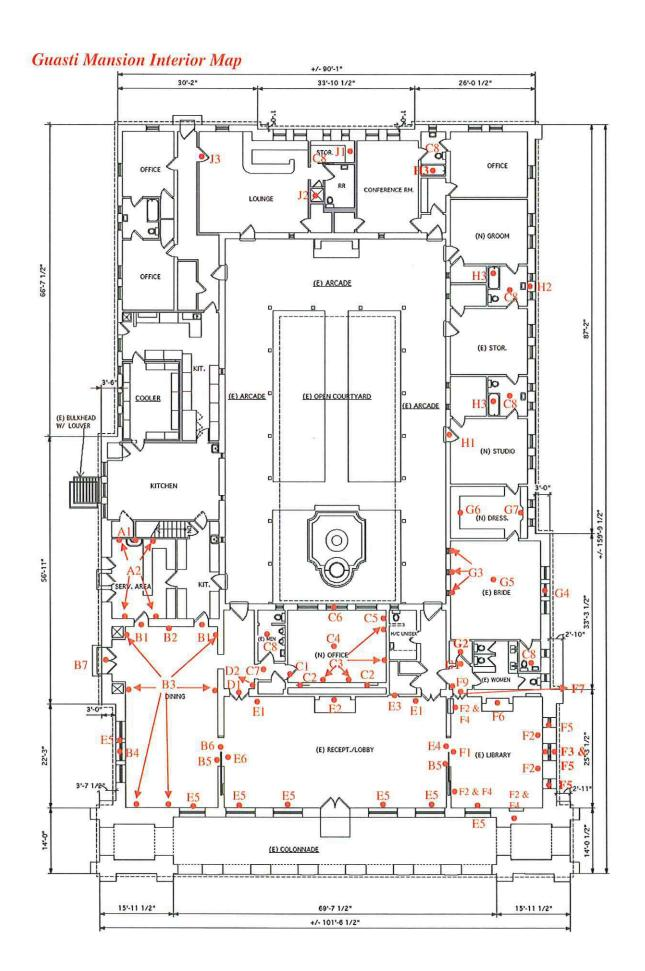
APPENDIX I

MANSION ARTIFACTS





Appendix I Mansion Artifacts



Interior/ Exterior	OM Map Sur	vey	Description		Location	Qty	Notes
E	D-E C	1 Wr	rought Iron ceiling lantern- 5 vellum	a Ba	Courtyard	2	Removed- In Storage
E	c	2	Fireplace		Courtyard	1	North Wall
E	C	3	Hand Carved Wood Truss		Courtyard	4	North End
E	C	4	Hand Carved Wood Post		Courtyard		Throughout Courtyard
Е	A-C C	5 Wro	ught Iron ceiling lantern with Vellum		Courtyard	3	Removed- In Storage
E	F-H CS	5 Wro	ught Iron ceiling lantern with Vellum		Courtyard	3	Removed- In Storage
E	CC	5	Della Robbia		Courtyard	1	Removed- In Storage
E	c .	7	Della Robbia		Courtyard	1	Removed- In Storage
E	CE	3	Della Robbia	13/90	Courtyard	1	Removed- In Storage
E	CS)	Vents		Courtyard	2	South Wall
E	C1	0	Hand Carved Wood Screens		Courtyard	3	Triple window-South Wall
E	C1	1	Braided chain link fence	took of	Courtyard		Surrounding the fountain
E	C1	2	American Perforator	/200	Courtyard	1	Against South Wall
E	C1	3	Della Robbia		Courtyard	1	Removed- In Storage
E	C1	4	Della Robbia	Marine	Courtyard	1	Removed- In Storage
E	C1	5	Della Robbia		Courtyard	1	Removed- In Storage
E	C1	6	Fountain		Courtyard	1	

E	A-G	C17	Wood Paneled Door	E-E	Courtyard	7	Removed- In Storage
E		C18	Small Wood Casement Window		Courtyard		
E	А-Н	E1	Wall Lantern		Gate Entry	6	Removed- In Storage
E		E2	Wrought Iron Gates	Hadasas	Gate Entry	2	East & South Wall
E		E3	Copper Lights		Gate Entry	14	Along walkway
E		E4	Della Robbia	《	Front Breezeway	1	Removed- In Storage
E	Α	E5	Wrought Iron ceiling light fixture		Front Breezeway	1	Removed- In Storage
E		E6	Missing Plaque		Front Breezeway	1	Missing
E		E7	Della Robbia	慶覧	Front Breezeway	1	Removed- In Storage
E	A-B	E8	Wrought Iron wall lantern		Main Entry	1	Removed- In Storage
Ε		E9	Della Robbia	EX	Front Breezeway	1	Removed- In Storage
E		E10	Missing Plaque		Front Breezeway	1	Missing
Ε	В	E11	Wrought Iron ceiling light fixture		Front Breezeway	1	Removed- In Storage
E		E12	Front Door		Main Entry	1	Wood and Metal door
Ε		E13	Wood Slats		West Wall Outside	1	Slats block window
E		E14	Large Avocado Tree	= 1	West Wall Outside	1	Adjacent to Triple door
E		E15	Plant pot holders		West Wall Outside	5	
E	A-B	E16	Bell Curved Light		Main Entry	2	Removed- In Storage

2 of 6

Ε		E17	Triple hung wood windows		West Wall Outside	1	Small awning window
Ε		E18	Wood casement window		West Wall Outside		Next to cooler- missing shutters
E		E19	Housing for electrical Panel		West Wall Outside		Near office
E		E20	Wrought iron wall light fixture	A	West Wall Outside		Centered above the west wall
E		E21	ught iron- braided-"s" shaped hook for shu	5			
Ε		E22	Avairy	4	North-West corner		
E		E23	Well	No.	North Portion		
E		E24	Wrought iron braided post & chain				
ı (Î		A1	Fountain		Service Area	1	
Γ	A-D	A2	Wrought Iron sconce with 2 lights	C	Service Area	4	Removed- In Storage
I	A-B	В1	Hand Carved door		Dining	2	Removed- In Storage
Î.		B2	Della Robbia		Dining	1	Removed- In Storage
L	A-F	В3	Wrought Iron Wall Sconce w/ 5 lights	46	Dining	6	Removed- In Storage
Т		В4	Inset Wall Plaque- Lion Décor		Dining	1	Removed- In Storage
Ĺ		B5	Pocket door		Reception- Lobby	2	East & West Ends
1		В6	Oil on canvas	SP. A.	Reception- Lobby		Above West Pocket door - removed and on loan to the History Museum of Art, Ontario, CA
ſ		В7	Wood french doors w/ shutter		Dining	1	West wall of dining room

TO VICTOR WEST

Ĩ	C1 Wood 8 Paneled door			Office	1	Door to New office	
1		C2	Inset wall Shelves		Office	2	South wall
1	A-D	С3	Wrought Iron sconce with lamp shade		Office	4	Removed- In Storage
Ī	E	C4	Chandelier	(EE)	Office	1	Removed- In Storage
Ĺ		C 5	Mother of Pearl / Brass doorbell	1	Office	1	East Wall
I		C6	Wood Casement windows w/ wood shutter		Office	3	North Wall
Ï		C7	Diamond patterned Floor		Office		Hallway to New office
Ü		C8	Marble herringbone tile		Office		Bathroom in New office
I	A-D	D1	Wood Paneled Door- Diamond Pattern		Reception- Lobby	4	Removed- In Storage
Ĭ		D2	Push button light switches		Reception- Lobby	1	
I)	A-B	E1	Wrought Iron Wall Sconce w/ 5 lights	#	Reception- Lobby	2	Removed- In Storage
I		E2	Fireplace With wrought Iron screen		Reception- Lobby	1	Along North wall
Ĭ	(2) Alcove	E3	Wall niche w/ Wood Shutters		Reception- Lobby	2	Removed- In Storage
Ĭ		E4	Oil on Canvas	This.	Reception- Lobby	1	Above East Pocket door - removed and on loan with History Museum of Art, Ontario, CA
Ĩ	A-L	E5	Wood Shutters		Dining	12	Removed- In Storage
1	A-R	E5	Wood Shutters		Reception- Lobby	18	Removed- In Storage
Ĩ		E6	Oil on canvas	He will	Reception- Lobby	1	Above East Pocket door - removed and on loan with History Museum of Art, Ontario, CA

Ĩ		F1	Oil on canvas	100	Library	1	Above West Pocket door - removed and on loan with History Museum of Art, Ontario, CA
1	A-E	F2	Wrought Iron Wall Sconce w/ 6 lights	4	Library	5	Removed- In Storage
Ĩ		F3	Stained glass wood window with lion Crest		Library	1	Center of East Wall
1		F4	Wood inset book shelves		Library	4	1 norht, 1 south, 2 west
ì		F5	Wood casement windows in arched inset		Library	3	Along East wall
I		F6	Fireplace with plaster surrounds		Library	1	North Wall
1		F7	Passage door		Library	1	North wall
1		F8	Push button switch	=	Library	1	West Wall
1		F9	Push button electrical panel		Library	1	Hallway outside Library
ì	•	G1	Painted wood paneled door		Bridal/ Master bedroom	1	Door leading from hallway to room
Ĩ		G2	Ceiling light fixture with brass leaves		Bridal/ Master bedroom	1	Entry way
1	3	G3	nall Wood Casement Window w/ flower des		Bridal/ Master bedroom	3	West wall
1	i	G4	Triple wood casement		Bridal/ Master bedroom	1	Along east wall
1		G5	Celing light fixture with leaf design	(35)	Bridal/ Master bedroom	1	Bathroom of Master bedroom
1		G6	Closet		Bridal/ Master bedroom		
1	,	G7	Vanity	I I I	Bridal/ Master bedroom		
П	9	Н1	Wood paneled door	· 3	Bridal/ Master bedroom	1	leads to courtyard

Ī	H2	pedestal bathroom sinck with spout	Bridal/ Master bedroom	1	
Ĭ	НЗ	Bath tub	Bridal/ Master bedroom	2	
1	J1	Framed Mirror	1 1 4	1	
1	J2	White subway tile shower			
Ĩ	J3	Hand carved wood door		1	Lounge off of hallway

717